





Double challenge in Hungary

Tamás Karsai Budapest, 23 April 2015

Content of the presentation

Closure of EDOP (2007-13)

- 1. Results
 - Non-refundable programmes
 - Financial instruments
- 2. Audit experiences

Launching of new OP – EDIOP (2014-20)

- 1. Milestones
- 2. Hungarian OP structure
- 3. Institutional changes
- 4. Economic Development and Innovation OP
- 5. Main changes







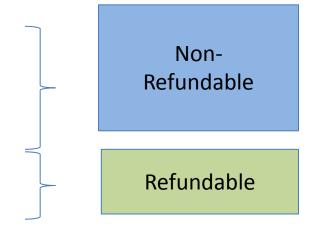
Closure of the Economic Development Operational Program 2007-2013

Structure of EDOP 2007-2013

Priorities:

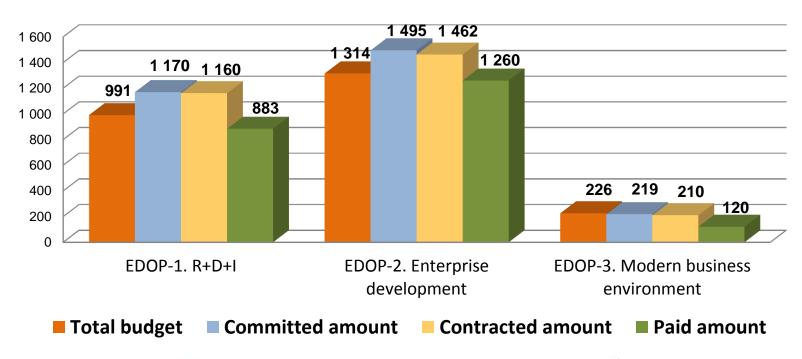
- R&D&I
- Enterprise development
- Modern business environment
- Financial instruments (JEREMIE)







EDOP 2007-2013 Priority axis 1-3. (in million EUR)

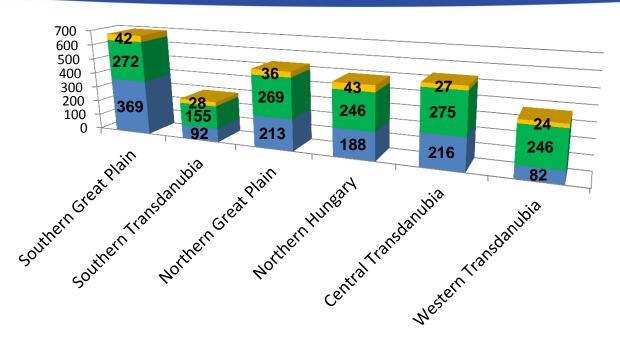


SZÉCHENYI 2020





Regional distribution of the supported projects EDOP 2007-2013 Priority 1-3 (in million EUR)*



■ EDOP-1. R+D+I ■ **EDOP-2. Enterprise development** ■ **EDOP-3. Modern business environment**







Regional distribution of payment to beneficiaries per enterprise, EDOP 2007-2013 Priority 1-3 (EUR/enterprise)

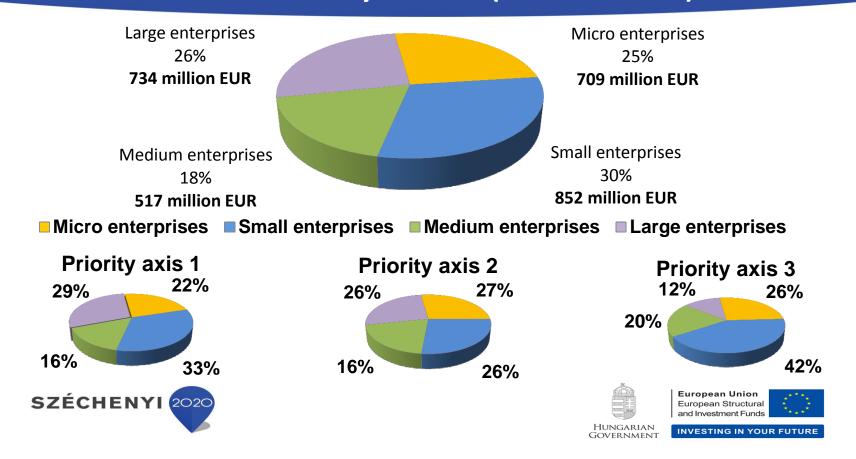




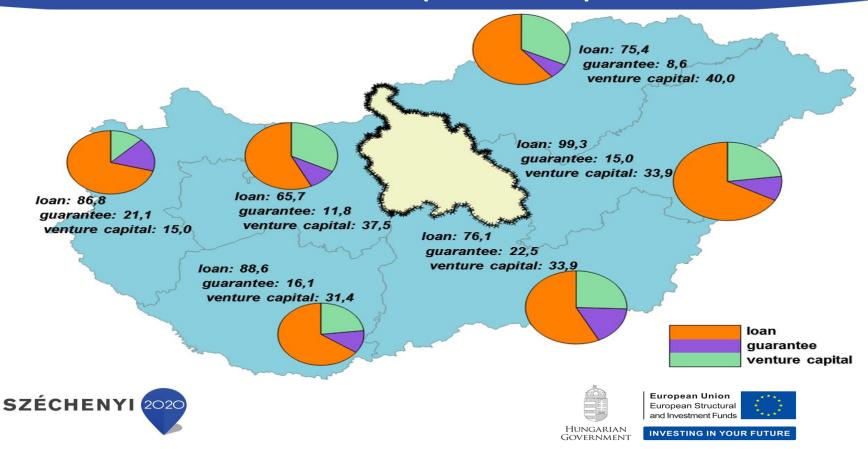




Supported projects according to the size of the beneficiaries EDOP 2007-2013 Priority axis 1-3 (in million EUR)*



EDOP 2007-2013 Priority 4. (Financial instruments): Payment to final beneficiaries (million EUR)



Experience on audit processes (2007-13)- 2/1

Audit Authorities in Hungary	Audit Authorities of the EU
Government Control Office	EUB
Hungarian State Treasury	European Court of Auditors
State Audit Office of Hungary Directorate General for Audit of European Funds (EUTAF)	European Anti-fraud Office

Difference between the operation of the authorities:

- Duration of the audit
- Frequency of the audit
- Number of audited projects

- Deadline of responding to audit report
- Consultation process







Experience on audit processes (2007-13) – 2/2

Main areas audited by the authorities:

- Research, Development and Innovation
- Project selection process
- Financial instruments

Utilisation of audit experience:

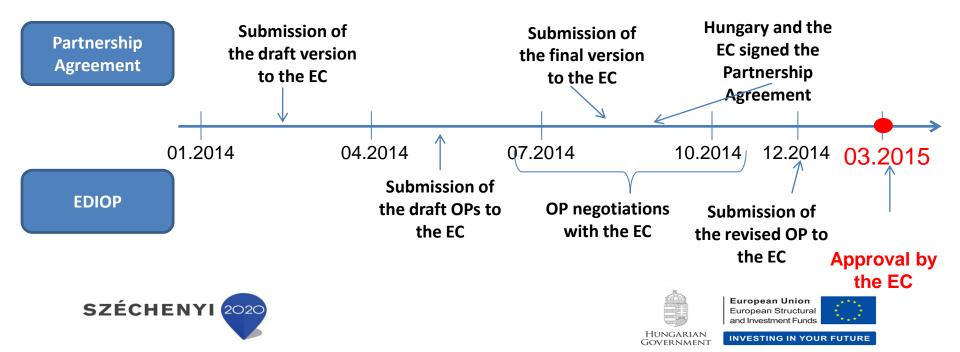
- Approving and strengthening
 R&D&I best practices
- Market price
- Personnel costs
- Increased number of on-the-spot audits
- Internal training
- Defining conditions for the calls for proposals





Launching of the New Programme - Milestones

Partnership Agreement was approved by the EC on 29. 08. 2014. Officially signed on 11.09.2014 in Budapest



Launching of the New Programme – Hungarian OPs 2014-2020

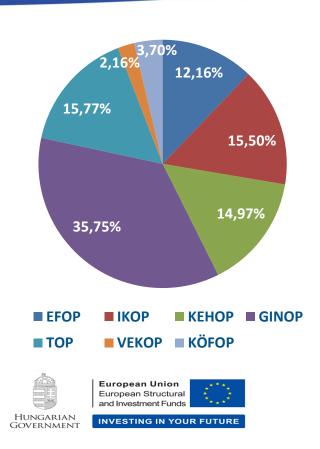
ERDF and **ESF OPs** and financial allocation:

- Economic Development and Innovation OP (GINOP)
- Territorial OP (TOP)
- Competitive Central-Hungary OP (VEKOP)
- Human Resources Development OP (EFOP)
- Environment and Energy Efficiency OP (KEHOP)
- Integrated Transport OP (IKOP)
- Public Administration and Services OP (KÖFOP)

+

- OP for Supporting Socially Disadvantaged Persons
- Rural Development Programme (financed by EAFRD)
- Hungarian Fisheries OP (financed by EMFF)

Economic development: 60% of the total budget



Institutional background

NEW INSTITUTIONAL BACKGROUND FROM 15 APRIL 2014









Concentrated economic development instead of fragmented sources

Economic Development
Operational Programme

R&D and innovation for competitiveness

Complex development of enterprises (focusing on

^{SMEs)} **2014**

Improvement of modern business environment

Financial instruments

SZÉCHENYI 2020

Economic Development and Innovation Operational Programme

- 1. Increasing the competitiveness and productivity of SMEs
- 2. Research, technological development and innovation
- 3. ICT developments
- 4. Energy
- 5. Employment
- 6. Competitive labour force
- 7. Tourism
- 8. Financial instruments

Regional Operational Programmes (business infrastructure)

Regional Operational Programmes (tourism)

Environment and Energy OP

Energy efficiency

Social Renewal OP

- Employment
- Competitive labour force

Social Infrastructure OP

R&D&I infrastructure at universities

Launching of the New Programme - Priorities

1. SME ≈ 1582 M EUR

Capacity building
Modern business
infrastructure
Entrepreneurship
Clustering, access
to market

2. R&D&I ≈ 1688 M EUR

R&I infrastructure and capacity Business R&I Strategic R&I cooperation 3. ICT ≈ 455 M EUR

Competitive ICT sector
Digital economy
Digital catching-up
Broadband

4. Energy ≈ 226 M EUR

Energy efficiency and renewable energy 5. and 6. Employment and training ≈ 2239 M EUR

Employment programmes

Trainee programmes

Flexibility at work

Training

7.Tourism ≈ 361 M EUR

Preservation of natural and cultural heritage

8. Financial Instruments ≈ 2352 M EUR







Launching of the New Programme – Main changes

- No fragmented economic development programmes;
- Economy and enterprise development is in the focus (60%);
- Focusing on SME development (manufacturing sector);
- Investment in less developed areas (Special Enterprise Zone);
- Almost 1700 m EUR for R&D&I (double amount compared to 2007-13);
- ESF sources integrated into the competitiveness OP;
- Largest priority for Financial Instruments in the EU28;
- Separated ICT priority;
- Reducing bureaucracy: E-administration



- Simplified procedures









Thank you for your kind attention!

Tamás Karsai Deputy State Secretary

Ministry for National Economy

Phone: (+36 1) 474 9442

E-mail: tamas.karsai@ngm.gov.hu